Financial Aid 101



SENIOR TIMELINE

OCTOBER

- •Register for SAT/ACT/SAT subject tests (if required)
- •Finalize college list (Reach, Good Match, & Safety)
- •Visit prospective colleges and go to District College Fair, October 19th, 6-8 PM (Over 60 college reps & FREE workshops for parents and students)
- •Work on any college application writing prompts



NOVEMBER

- •UC & CSU applications DUE November 30th!
- •CSU EOP Application DUE November 30th!
- •Attend afterschool college application workshops with the counselors
- •Start Financial Aid applications (FAFSA/DREAM Act). Get checked by counselors before submitting.

DECEMBER-FEBRUARY

- •Complete FAFSA/DREAM Act application.
- •Apply for scholarships (Career Center maintains a monthly printed SCHOLARSHIP BULLETIN & online bulletin on their website www.tinyurl.com/SGHS-CC)
- •Check e-mail/college student portals to make sure that all requirements and college requests are met

MARCH-MAY

- •CalGrant/ FAFSA/Dream Act DUE March 2nd!
- •Once you've received all of your responses from colleges, make your final decision! But, don't forget to verify your financial aid before you make any college budget decisions.
- •Statement of Intent to Register (SIR) May 1st.
- •Prepare for your AP exams and complete your AP tests before summer.
- •Send your final transcripts to your college and meet housing deadlines.
- •GRADUATION!!! May 31st!

Average Tuition Costs in California 2017-2018 Academic Year

Type of School	Average Tuition per Year
Community College	\$3,347
CSU	\$7,225
UC	\$13,900
Independent College	\$59,500

How Much Aid Will you Need for the School You Choose?

Your chosen school's cost of attendance (COA)

- Your Expected Family Contribution (EFC)
- = Your financial need



COA = tuition, fees, living costs, transportation, books, and personal expenses. Once you determine your need, respond to the aid offers. Submit all required documents & deposits by the deadlines!

Types of Financial Aid

FREE

You do **NOT** pay it back!

- Grants
- Scholarships
- Work-Study

NOT FREE

You <u>MUST</u> pay it back when no longer a student....

Loans



Cal Grants = Free Money!

Cal Grant Application = FAFSA or Dream Act application

- FAFSA
 - Application window: October 1st March 2nd
- Cal Grant GPA Verification submit by school
- Must renew every year!!
- Senior grades <u>count</u>!



TYPES OF LOANS

 Unsubsidized Loans: You pay all interest from the moment you start borrowing. You can defer payments until you graduate.

 Subsidized_Direct Loan: Federal government pays the interest while you are in college.

GPA Verification Opt-out Form

Cal Grant GPA Opt-Out Form

PAs will be submitted to the	Commission starting			our high sch		
DO NOT S	END THIS FORM TO	THE CALL	FORNIA S	TUDENT AID	COMMISSION	L
	STUDI	ENT INF	ORMA'	TION		
. Please print your last name		-00100-0	COLUMN TO THE			
Please print your first name	and middle initial					
ПППП	TITI	$\neg \sqcap$				
Please print your permanent	mailing address					
Please print your permanent	maring address					
Number and Street				10.00		
		\top				
City		100		State	ZIP	
Please print your Date of Bir	IN MAN DD YYYYI				-	
. Prease print your case or on	orquan DD 11111)					
Blassa print your amail adds						
Please print your email address						
Please print your email addr.						
y signing this form, I am e	electing not to have	my schoo ent Aid Cor	i report m	y high school for use in the	ol Cal Grant G o Cal Grant ap	PA information optication
y signing this form, I am e nd SSN (if applicable) to t rocess.	electing not to have	ent Aid Cor	il report m mmission	for use in the	ol Cal Grant G e Cal Grant ap Date	oplication
y signing this form, I am end SSN (if applicable) to trocess. tudent signature am the parent or legal gualinor's high school GPA in	electing not to have the California Stude andian of the above formation and social	Student named min al security	Phone Nur nor, and I number (i	for use in the	Date	oplication
By signing this form, I am e and SSN (if applicable) to trocess. tudent Signature am the parent or legal guarinor's high school GPA incommission for use in the orderst/Legal Guardian Signature	electing not to have the California Stude ardian of the above formation and social Cal Grant application	Student named min al security on process	Phone Nur nor, and I number (i	for use in the mber do not auth f applicable)	Date	oplication

FAFSA or Dream Act?

US citizen or Eligible Non-resident=FAFSA

www.fafsa.gov

Undocumented or AB540= Dream Act

http://www.csac.ca.gov/dream_act.asp



10 Items You Need

- 1. A computer with internet access and a printer
- 2. FSA ID for student and parent (FAFSA only)
- 3. YOUR SS# (If you have one)
- 4. Current bank statements
- 5. Driver's license (if applicable)
- 6. Assets, investment records
- 7. Alien Registration Card (If not US citizen)
- 8. 2016 tax records
- 2016 W2 forms and other record(s) of money earned (both student and parents)
- 10. At least an hour of to sit down and complete the form



http://www.csac.ca.gov/dream_act.asp

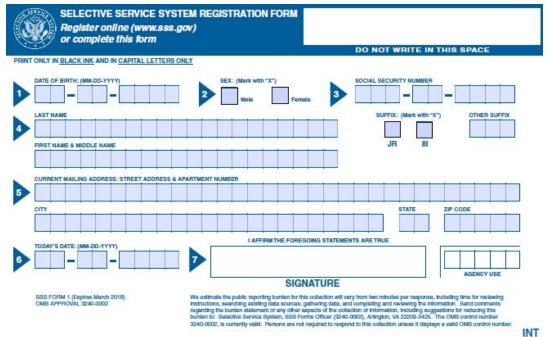


AB 540

AB540: Undocumented students (not a U.S. citizen) can qualify for <u>in-state tuition rates</u> at public colleges

- 1. Attend a California High School for three (3) or more years
- 2.Graduate from a California high school or earn an GED
- 3. Register at an accredited public institution of higher education in California.
- **4.**Sign a statement (affidavit) with the college or university (NOT with INS) stating that you will apply for legal residency with the INS as soon as he/she is able to do so.
- Special presentation at Cash for College (December 2nd at MKHS)

Dream Act: Selective Service Registration (Males)



- 1. Applications available at local post office
- 2. Processing time 4-6 weeks
- 3. A confirmation card will be sent once approved
- No Verification No Aid

How Do I Qualify for FAFSA (Free Application For Student Aid)

- Must be <u>enrolled or accepted</u> for enrollment in eligible school
- 2. Must be pursuing degree, certificate or other recognized credential
- 3. Must be U.S. citizen or legal resident
- 4. Must be registered with selective service (required if male and 18 years old)



First Thing ... Obtain a FSA ID

To apply for FAFSA both you and your parents must apply for a FSA ID

•Log on to:

http://www.fafsa.ed.gov/

click on the <u>a</u> icon to register

- •Your FSA ID serves as an electronic signature
- •Keep it in a safe place & DO NOT share this number with anyone



Apply for FAFSA

- www.fafsa.ed.gov
- FAFSA collects family's financial information used to calculate student's Expected Family Contribution (EFC)
- List the MOST COSTLY school in California FIRST on FAFSA (you can list up to 10 schools).
- List those with the earliest financial aid deadlines first.
- FAFSA should be started on October 1, 2017!
- March 2, 2018 is the DEADLINE!



Financial Aid Process

Complete FAFSA & Submit Cal Grant Release Form



Receive/review
Student Aid Report
(SAR)



Receive/review
California Aid Report
(CAR)



Confirm school of attendance at webgrants4students.org



Evaluate aid offers carefully with your family. Respond to FAFSA by accepting or rejecting aid offers.



Review college acceptance offers. Commit to your chosen college

S.A.R.

C.A.R.

U.S. DEPARTMENT OF EDUCATION FEDERAL STUDENT AID START HERE, GO FURTHER.

STUDENT AID REPORT

1-800-4-FED-AID (TTY: 1-800-730-8913)

WWW.FARSA.ED.COV APRIL 17, 2008

DATA RELEASE NUMBER (DRN): 2401 EXPECTED FAMILY CONTRIBUTION (EFC): 02500 C

ONB No.1845-0008

000117C041

CHRISTOPHER E. STUDENT 1234 ABCDEFGHUKLMNOPGRSTUVWXYZABCD ABCDEFGHUKIMNOPO, MD 12345

Door CHRISTOPHER E. STUDEN Verify that all info is Your Student Aid Report (SAR) summarizes the information you submitted on 1997

Application for Federal Student Aid (FAFSA).

CORRECT.

Application Status (review the checked boxes)

Your FARSA appears to be complete. Review the data on pages 3-8 of your SAR and make corrections or updates if necessary. The school(s) listed on your FAFSA will receive your information.

Federal Student Aid Eligibility (review the checked boxes)

The data submitted on your FAFSA is used to calculate your Expected Family Conhibution (EFC), which is 02500. The EFC is not the amount of money that your family must provide. Rather, you should think of the EFC as an index that colleges use to determine how much financial aid you would receive if you were to attend their school. Financial aid may include grants, loans, and/or work-study. This award information will vary from college to callege because the cost of attending each is different. Please note that your EFC is subject to change it you update or

- Based on your EFC it appears that you may be eligible for a Federal Pell Grant. You may also be eligible for other Federal grants, low-interest student loans, and work study apportunities.
- We sent your information to other federal agencies to verify your eligibility for federal student aid and there appears to be an issue with the information provided on your application. Review the checklist on page 3 for instructions on how to resolve these issues.

If you provide email You should kaddress, this will come via email.

X0XX000000 000

PAGE 1 OF 8

Cal Grant Program Award Announcement

California Aid Report (CAR)

Congratulations! The California Student Aid Commission (CSAC) has offered you an estimated Entitlement Cal Grant award. This CAR contains important information about your Cal Grant. Please note that the information provided below is based on the information you provided on your FAFSA and is considered an estimated award. Please be aware that this award offer may be withdrawn or reduced pending approval of the final state budget.



2009-10

06/15/09 STUDENT NAME Grant ID Number

1234 ANY AVE CSAC ID Number CITY, CA ZIP CODE Academic Year

Award Information

School Choice, as listed on your FAFSA: Cal Grant A Cal Grant B UNIV OF CA - DAVIS \$7,788 SEE CODE #1 AMERICAN RIVER COLLEGE CCRESERVE \$1,551 POMONA COLLEGE \$9,708 SEE CODE #1

How to accurate and retain your Cal Grant award:

- Log on to www.webgrams.teludents.org and create your WebGrants for Students account. This is how you view the status and terms of your Cai Grant, make schools sharing and request a leave of absence. To retain your award, it is very important to keep your account information current.
- If the first school listed above is not the school you plan to attend, when you decide on the school you will attend. please log on to your WebGrants for Students account and change your school of attendance.
- If your Cal Grant award does not appear on your financial aid award notification from your school, contact the college Financial Aid Office at the school you plan to attend and notify them of your Cal Grant offer.
- To be eligible for this Entitlement Cal Grant award, you must have satisfied all high school graduation requirements. In late spring, CSAC will be requesting confirmation of your high school graduation.
- Go to www.webgrants4students.org and read the important Facts About Your Cal Grant fact sheet. This contains important information on how to activate, retain and renew your Cal Grant award offer.

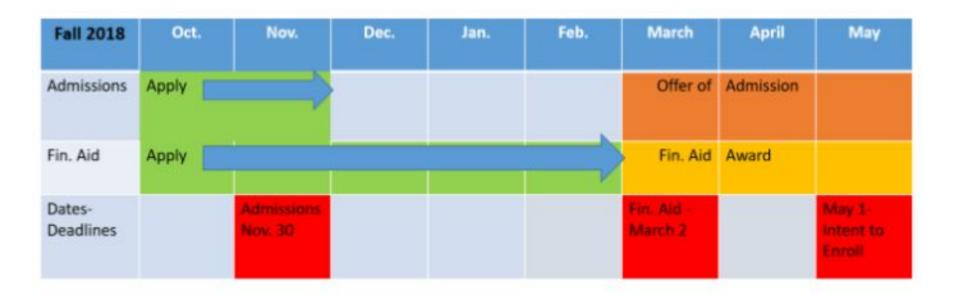
If you have been offered a Cal Grant A and you choose to attend a California Community College, you will not receive any payments while attending community college. Instead, CSAC will hold the potential grant in a status called Community College Reserve for up to two years and, potentially, for an additional year with an extension request from the student. You may activate the Cal Grant A award by putting a school change request on WebGrants and by attending in an AA or BA/BS program at a non-community college in California. To keep your eligibility for a Community College in California. a Community College Reserve award, you must be enrolled for the fall ferm 2009-10.

PRIVACY STATEMENT: Please be aware, grant award information for students who are 18 years of age or older will only be released to parents or guardians only with written authorization from the student.

Either accept or refuse

Diana Fuentes-Michel, Executive Director California Student Aid Commission Specific aid offers.

Application Timeline



CSS Profile

2018-19 CSS Profile Student Guide

This guide provides the basic information you need to complete your CSS Profile application at cssprofile.org starting Oct. 1, 2017.

WHAT is the CSS Profile?

The C88 Profile is an online application that collects information used by nearly 400 colleges and scholarship programs to award non-federal aid. (For federal aid you must complete the FAF8A, available Oct. 1 at fafaa.ed.gov.) Some colleges may require the C88 Profile from both biological/sadootive parents in cases of divorce or separation.

WHEN do I complete the CSS Profile?

You may complete the CSS Profile as early as Oof. 1, 2017. You should submit no later than two weeks before the EARLIEST priority filing date specified by your colleges.

WHO must complete the CSS Profile?

Check your colleges' information to determine whether they require the CSS Profile. A lifet of participating colleges is also found on the CSS Profile Homepage.

HOW do I complete the CSS Profile?

You submit the CSS Profile at occprofile.org. Once you signin, you will find a list of useful documents, such as your federal tax returns and other financial information that you'll need to have at hand to complete the application. Help is provided within the application and additional help is available by chat, phone, or email by clicking "Contact Us" in the application.

WHAT does the CSS Profile cost?

The fee for the initial application is \$26. Additional reports are \$16. Payment may be made via credit or debit card. Fee waivers may be granted to domestic students who are first-time college applicants and who have used a SAT fee waiver, have an income of \$45,000 or less, or are an orphan or ward of the court under the age of 24. This waiver covers the application fee and the reporting fees for up to eight colleges.

The Process:

- Sign-in Use your College Board username and password or sign up for a new account. If you created an account for the SAT or to view your PSAT or AP scores, you should use the same user name and password for your CSS Profile application.
- Complete the Application As you answer questions, the system builds an application tailored to your family's situation. The application provides online help and edits to guide you. You do not need to complete the application in one sitting; save your application and return to complete it at any time.
- Submit the Application The date and time you submit your completed application will be recorded based on Eastern Time and your reports will be sent to the colleges you selected.
- Review Your Dashboard Once you submit your application, your dashboard will include your payment receipt and any next steps, such as submitting documents to the institutional Documentation Service (IDOC).

You may add a college at any time. Sign in to the CSS Profile and click Add a College or Program on your Dashboard. You will be charged \$16 for each college you add. Any unused fee waivers will be automatically applied to your charges.

Guections? Customer Service Representatives are available via email, online chat, and phone. Visit oollegeboard.org/oontaot-uc#oos for more details.



Cost:

\$26 initial application and one college/program

\$16 each additional report thereafter

Scholarship Scams



Scam-Spotting Rules:

- Don't pay money to get money.
- Too good to be true? It probably is.
- Spend time applying, not money.
- Legitimate scholarships are never guaranteed.
- Feel suspicious? Trust your instinct.

The College & Career Center (CCC) provides you with the following services:

- ★ College and Career Speakers
- ★ College Readiness Workshops
- ★ Career Technical Education (CTE) Classes
- ★ Dual Enrollment Classes (College Classes)
- ★ Scholarship Bulletin
- ★ Work Permits, Job Prep Workshops & 1-on-1 assistance
- ★ College Application assistance, PIQ review, FAFSA

Some of our CTE classes are:

- ★ Wood Tech
- ★ Auto Tech
- ★ Digital Media
- ★ Web Page Design
- ★ Video Game Design
- ★ Medical Terminology
- ★ Culinary Arts





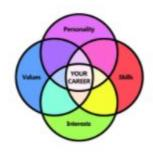


Elizabeth An, MA, PPS CTE Advisor (Counselor)

Some of our Dual Enrollment classes are:

- ★ Psychology (SGHS)
- ★ Chicanas & Chicanos in Film
- ★ Child Development
- ★ Intro to Comp Info Systems
- ★ Engineering Technology
- ★ Communication Studies
- ★ Administrative Justice





SGHS College & Career Center (CCC)

Upcoming Presentations & Events:

- Tues, 9/12 FIDM Period 3
- ★ Wed, 9/13 UC San Diego Period 4
- Thurs, 9/14 UC Santa Barbara Period 3
- ★ Fri, 9/15 CSUDH Field Trip
- Tues, 9/19 Massachusetts College of Pharmacy & Health Sciences Per 4
- Wed, 9/20 Fresno Pacific University Period 3
- Thurs, 9/21 UC Santa Cruz Period 3
- Wed, 9/27 Occidental College Field Trip
- Fri, 9/29 UC Riverside Period 3
- ★ OCTOBER 19 District COLLEGE FAIR
- Sign ups available at the CCC

Sign up for Remind

Get instant notifications from the Career Center!
Be first to know about FIELD TRIPS, PRESENTATIONS,
WORKSHOPS, AND MORE. If you don't have a
smartphone, get text notifications. Text the message
@sghsccc to the number 81010. If you're having trouble
with 81010, try texting @sghsccc to (626) 802-4220.

Visit our website at:

www.tinyurl.com/SGHS-CC



College Advising Corps

Located in the College & Career Center

Hours: M-F

7:30am-3:30pm

Contact info:

valencia edwin@ausd. us

edwinval@usc.edu



Edwin Valencia



Questions???

